# **PS-800** Series



Pattern Seamer

PS-800-13085	Sewing area	1,300mm(X)×850mm(Y)
PS-800-12080	Sewing area	1,200mm(X) × 800mm(Y)
PS-800-8045	Sewing area	800mm(X)×450mm(Y)
PS-800-6045	Sewing area	600mm(X)×450mm(Y)

The dry head machine achieves max. speed 3,000 sti/min with supporting various sewing and materials.

## Your Ingenuity creates opportunities for Automation



# Pattern Seamer PS-800-13085 • PS-800-12080 • PS-800-8045 • PS-800-6045

#### **Optional parts**

Optional gauges (needle plate, intermediate presser), boat presser, table components, etc. are available. Please contact your nearest JUKI distributor.

- Needle plate (Needle hole size: \$\phi1.4, \$\phi1.6, \$\phi2.0, \$\phi2.2, \$\phi2.4, \$\phi3.0, \$\phi3.5 etc.\$)
- Intermediate presser (Needle hole size: \$\phi2.2, \$\phi2.7, \$\phi3.5, \$\phi4.0, \$\phi2.0/\phi4.5, \$\phi2.5/\phi9.6, \$\phi2.5/\phi1.5, \$\phi3.8/\phi4.5 etc.)

#### **SPECIFICATIONS**

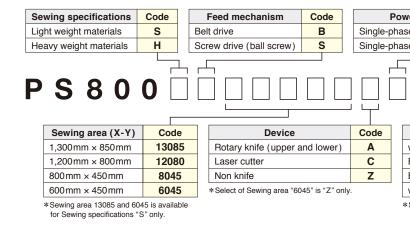
Model name	PS-800SB13085	PS-800SB8045	PS-800HB8045	PS-800SB6045	PS-800SS12080	PS-800HS12080
Sewing area	1,300 mm × 850 mm	800 mm × 450 mm 600 mm × 450 mm		1,200 mm × 800 mm		
Feeding type		Double stepping motor Belt Drive			Screw drive (ball screw)	
Max. sewing speed	3,000 sti/min*					
Stitch length	0.5 - 12.7 mm					
Hook	Full-rotary double-capacity hook					
Lift / Stroke of intermediate presser	Lifting amount: 20 mm / Stroke: Standard 4 mm					
Variable lower position of the intermediate presser	0 - 9 mm					
Needle	DB × 1 #8 (7#~14#)	DB × 1 #8 (7#~14#)	DP × 17 #21 (18#~23#)	DB × 1 #8 (7#~14#)	DB × 1 #8 (7#~14#)	DP × 17 #21 (18#~23#)
Storage of pattern data in the memory	Max. 999 patterns (80,000 sti/pattern )					
Number of Indentifiable patterns	999 patterns					
Program input mode	USB					
File format	Convert DXF / AI / PLT / DST format to SLW format with editing softwear					
Weight	500Kg	450Kg		320Kg	750Kg	
Dimensions	2,190mm(W) × 2,100mm(L) × 1,250mm(H)	1,200mm (W) × 1,325mm (L) × 1,250mm (H)		1,560mm(W)×1,200mm(L) × 1,250mm(H)	2,180mm (W) × 2,185mm (L) × 1,250mm (H)	

\*sti/min is the abbreviation for "stitches per minute"

#### WHEN YOU PLACE ORDERS

Please note when placing orders, that the model name should be written as follows:

#### Machine head





JUKI CORPORATION SEWING MACHINERY & SYSTEMS BUSINESS UNIT

2-11-1, TSURUMAKI, TAMA-SHI, TOKYO 206-8551, JAPAN PHONE: (81) 42-357-2370 FAX: (81) 42-357-2274 https://www.juki.co.jp/en

\* Specifications and appearance are subject to change without prior notice for improvement. \* Read the instruction manual before putting the machine into service to ensure safety. \* This catalogue prints with environment-friendly soyink on recycle paper. \* Paper from responsible sources FSC<sup>™</sup> C001712

er supply	Code
e 200-220V	K
e 200-220V (CE)	Ν

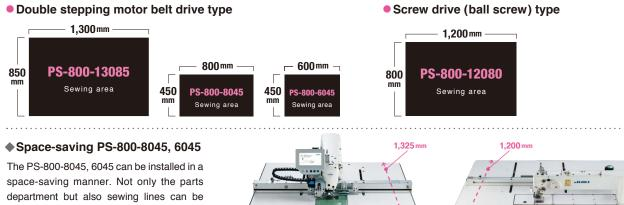
Control box Code with RFID and knife Κ Barcode reader and with knife V Barcode reader and without knife W with RFID and without knife Ζ

\*Select of Sewing area "6045" is "Z" only.

ĴΔΒ<sup>ν</sup> EMS MS CM001 ISO14001 JSAE389 RATION H



#### Feeding type and sewing area



used. (The table size of PS-800-8045 width is 1,200mm wideth, the same as 1-needle lockstitch machine. The PS-800-6045 table size is 1,560 mm wideth.)



#### Patterns are identified by means of RFID/Barcode reader to enable automatic reading of sewing data

Sewing patterns are automatically identified by means of RFID/Barcode reader to automatically call up the relevant sewing program, thereby starting sewing quickly.

\*RFID (radio frequency identification): It is the technology to read and write data saved on IC chips through wireless non-contact transfer of radio frequency waves and is used to identify and manage products.



The machine head has adopted the advanced dry technology (no lubrication is required). Only the hook needs lubrication. The dry head is very effective when sewing materials on which oil stains are likely to spread such as those for down jackets.

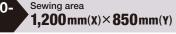


## **Cloth trimmer specifications**

The cloth trimmer comes in two different knives and a laser

- Rotary knife This knife is suited to the sewing products designed to have straight portions and curve portions.

Rotary knife





### Height of the intermediate presser at its lower dead point can be adjusted on the operation panel

It is possible to change the intermediate presser height at its lower dead point steplessly during sewing. This feature is particularly effective when sewing multi-layered portions of material. Since the material is stably held by the intermediate presser, sewing troubles such as stitch skipping and thread breakage are prevented.

# Height of the intermediate

#### **Operation panel**

The sewing pattern data format are supports DXF, AI, PLT, and DST. Sewing pattern data in these formats are widely used in many sewing plants. As a result, the operation panel is able to use the customers' existing sewing pattern data immediately. As many as 999 sewing patterns can be saved on the large-capacity memory of the operation panel. (Editing software is included with the accessory.)

<b>Optional device</b>			
Option	Parts No.	Features	Remarks
Bird nest prevention device	40228695	Stitching trouble called "bird's nest" phenomenon (needle thread tangles on the undersurface of the material to form a thread ball) is prevented by the needle thread hauling function.	Supported by all models <sup>*1</sup>
Third thread tension unit	40228696	This is the unit that is able to partially change the thread tension on a sewing pattern.	Only for the stitching category "S" (For H, this unit is provided as standard)
Active tension device	40228700	The needle thread tension can be electrically changed. Needle thread tension can be set easily on the operation panel on a stitch-by-stitch basis to allow not only setting of the needle thread that is interlocked with the material thickness but also as correction of the thread tension that is likely to vary according to the direction of sewing.	Supported by all models <sup>-1, 2</sup>
Lower thread detector device	40228698	The amount of thread remaining on a bobbin is detected with the sensor to allow the sewing machine to stop when the predetermined amount of thread is reached before the thread wound on a bobbin runs out. With this device, the operator is able to concentrate on sewing work without worrying about the remaining bobbin thread amount.	Supported by all models <sup>-1</sup>
BK-8: Bobbin changer device (Eight bobbins can be loaded)	8045	Provided that a spare bobbin case which is loaded with a bobbin fully wounded with thread is set before starting sewing, automatic replacement of bobbin cases is enabled to spare the operator the trouble of changing bobbin cases by hand, thereby increasing production efficiency.	Supported by all models, Air cylinder drive type <sup>1,3</sup>
Thick material kit	40228701	This is the gauge parts set for sewing heavy-weight materials.	Only for the stitching category "S" (For H, this unit is provided as standard)
Barcode reader unit	40235197	Sewing pattern that matches the template can be called up when the barcode on the template is read by the barcode reader.	For the electrical component category "V" and "W", this unit is provided as standard'1
Template lift cylinder asm.	40239772	This is the device that lifts and supports the template from under the table to allow the template to be inserted into the correct position.	Only for the PS-800-8045
Pen stick asm.	40228686	This is the device for writing a sewing reference mark on the material fabric with the pen by means of the XY feed mechanism.	Supported by all models

\*PS-800-6045 cannot be equipped with optional devices.

\*1. You may need to upgrade the software to install the parts. Please contact your dealer for more information

\*2. Options may not be installed depending on the purchase time of PS-800. Please contact your dealer for more information.

\*3. The part number changes depending on the purchase time of PS-800. Please contact your dealer for more information.



Laser cutter

This lazer is suited to soft materials such as knit.

Sewing area

 $600 \, \text{mm}(x) \times 450 \, \text{mm}(y)$ 

